BRIDGE POINT DOWNERS GROVE III

5300 Belmont Rd | Downers Grove, IL



PRIME INDUSTRIAL DEVELOPMENT AT THE INTERSECTION OF I-355 & I-88

HIGHLIGHTS

- State-of-the-art industrial design
- Professionally developed and managed facility
- Remarkable access to Chicagoland and beyond
- Immediate access to I-355, I-88, and a Metra train station
- Surrounded by premier amenities
- Above standard car parking ratio (1.08 / 1,000 SF)

AVAILABLE SPACE 126,445 SF

BRIDGE

CLEAR HEIGHT

32'

CAR PARKING

137 Spaces

SITE AREA

9.23 Acres

DELIVERY DATE

Q4 2021

SEAN HENRICK, SIOR

Executive Managing Director sean.henrick@cushwake.com 847-518-3215

DAVID FRIEDLAND

Executive Director david.friedland@cushwake.com 847-720-1370

MICHAEL MAGLIANO

Managing Director michael.magliano@cushwake.com 847-518-3259



SITE PLAN

I BRIDGE



5300 Belmont Rd | Downers Grove, IL

This information has been obtained from sources believed to be reliable but has not been verified. NO WARRANTY OR REPRESENTATION, EXPRESS OR IMPLIED, IS MADE AS TO THE CONDITION OF THE PROPERTY (OR PROPERTIES) REFERENCED HEREIN OR AS TO THE ACCURACY OR COMPLETENESS OF THE INFORMATION CONTAINED HEREIN, AND SAME IS SUBMITTED SUBJECT TO ERRORS, OMISSIONS, CHANGE OF PRICE, RENTAL OR OTHER CONDITIONS, WITHDRAWAL WITHOUT NOTICE, AND TO ANY SPECIAL LISTING CONDITIONS IMPOSED BY THE PROPERTY OWNERS). ANY PROJECTIONS, OPINIONS OR ESTIMATES ARE SUBJECT TO UNCERTAINTY AND DO NOT SIGNIFY CURRENT OR FUTURE PROPERTY PERFORMANCE.



PROXIMITY MAP

III BRIDGE

TO INTERSTATE 355

1.2 miles 3 minutes

TO INTERSTATE 88

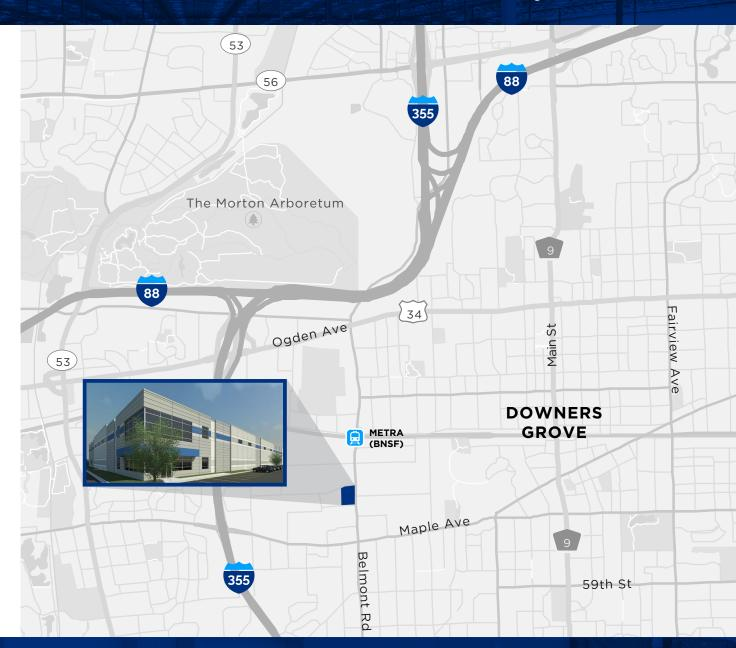
3 miles 5 minutes

TO DOWNTOWN CHICAGO

27 miles 40 minutes

HIGHLIGHTS

- Site access from Maple Ave and Ogden Ave full interchanges
- Within walking distance of Metra's BNSF Belmont Train Station
- Ideal location for distribution, manufacturing, food and service users
- 1.4 million qualified employees within a 30-minute drive



5300 Belmont Rd | Downers Grove, IL

This information has been obtained from sources believed to be reliable but has not been verified. NO WARRANTY OR REPRESENTATION, EXPRESS OR IMPLIED, IS MADE AS TO THE CONDITION OF THE PROPERTY (OR PROPERTIES) REFERENCED HEREIN OR AS TO THE ACCURACY OR COMPLETENESS OF THE INFORMATION CONTAINED HEREIN, AND SAME IS SUBMITTED SUBJECT TO ERRORS, OMISSIONS, CHANGE OF PRICE, RENTAL OR OTHER CONDITIONS, WITHDRAWAL WITHOUT NOTICE, AND TO ANY SPECIAL LISTING CONDITIONS IMPOSED BY THE PROPERTY OWNER(S). ANY PROJECTIONS, OPINIONS OR ESTIMATES ARE SUBJECT TO UNCERTAINTY AND DO NOT SIGNIFY CURRENT OR FUTURE PROPERTY PERFORMANCE.



LOCAL AMENITIES

I BRIDGE

TO OAKBROOK CENTER

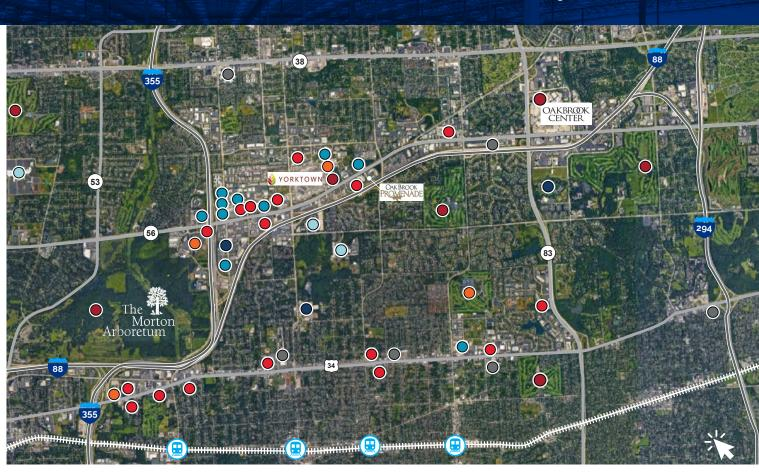
9 miles 17 minutes

TO OAK BROOK PROMENADE

5 miles 10 minutes

TO YORKTOWN

4.8 miles 10 minutes



AMENITIES KEY





160 Stores and Services 2+ MSF of Retail



36 Stores and Services 183,000 SF of Retail



189 Stores and Services 1.5 MSF of Retail

5300 Belmont Rd | Downers Grove, IL

This information has been obtained from sources believed to be reliable but has not been verified. NO WARRANTY OR REPRESENTATION, EXPRESS OR IMPLIED, IS MADE AS TO THE CONDITION OF THE PROPERTY IOR PROPERTIES REFERENCED HEREIN OR AS TO THE ACCURACY OR COMPLETENESS OF THE INFORMATION CONTAINED HEREIN, AND SAME IS SUBMITTED SUBJECT TO ERRORS, OMISSIONS, CHANGE OF PRICE, RENTAL OR OTHER CONDITIONS, WITHDRAWAL WITHOUT NOTICE, AND TO ANY SPECIAL LISTING CONDITIONS IMPOSED BY THE PROPERTY OWNER(S). ANY PROJECTIONS, OPINIONS OR ESTIMATES ARE SUBJECT TO UNCERTAINTY AND DO NOT SIGNIFY CURRENT OR FUTURE PROPERTY PERFORMANCE.



RENDERING



5300 Belmont Rd | Downers Grove, IL

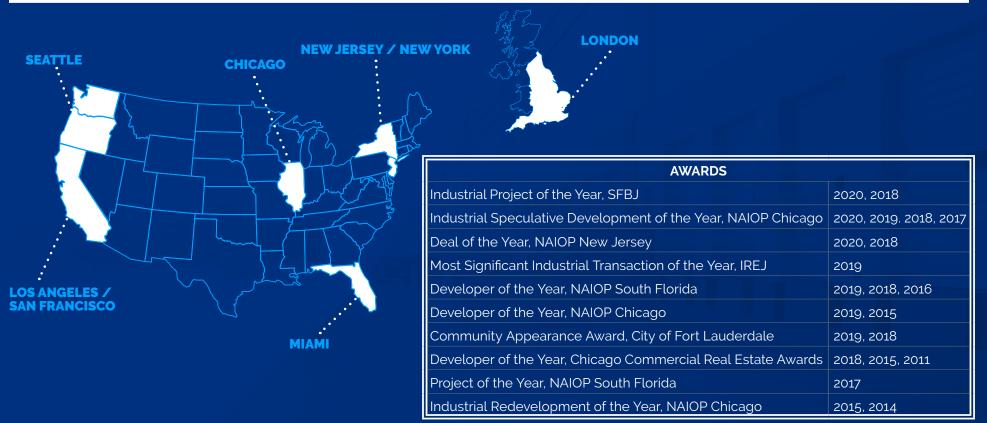
This information has been obtained from sources believed to be reliable but has not been verified. NO WARRANTY OR REPRESENTATION, EXPRESS OR IMPLIED, IS MADE AS TO THE CONDITION OF THE PROPERTY (OR PROPERTIES) REFERENCED HEREIN OR AS TO THE ACCURACY OR COMPLETENESS OF THE INFORMATION CONTAINED HEREIN, AND SAME IS SUBMITTED SUBJECT TO ERRORS, OMISSIONS, CHANGE OF PRICE, RENTAL OR OTHER CONDITIONS, WITHDRAWAL WITHOUT NOTICE, AND TO ANY SPECIAL LISTING CONDITIONS IMPOSED BY THE PROPERTY OWNER(S). ANY PROJECTIONS, OPINIONS OR ESTIMATES ARE SUBJECT TO UNCERTAINTY AND DO NOT SIGNIFY CU<u>RRENT OR FUTURE PROPERTY PERFORMANCE.</u>



49 MILLION+ SF WORLDWIDE

BRIDGE is a privately-owned firm that focuses on the ACQUISITION and DEVELOPMENT of CLASS A INDUSTRIAL REAL ESTATE in the supply constrained CORE industrial markets of Chicago, Miami, New Jersey/ New York, Los Angeles/San Francisco, Seattle and London.

Our people EMBRACE COMPLEXITY and execute with CREATIVITY AND CERTAINTY. The results of our expertise and efforts are exceptional investor returns on irreplaceable industrial assets.



www.bridgedev.com