## BRIDGE POINT SCHILLER PARK

**BUILDING 4** 

,,, all BRIDGE

River Street | Schiller Park, IL



# **NEW INFILL DEVELOPMENT**IN PRIME O'HARE SUBMARKET

#### **HIGHLIGHTS**

- · State-of-the-art, Class A industrial design
- Professionally developed and managed facility
- Remarkable access to Chicagoland and beyond
- Minutes from O'Hare International Airport
- Well-established industrial setting
- · Large surrounding workforce offering skilled labor

**AVAILABLE SPACE** 

54,199 SF

**CLEAR HEIGHT** 

32'

DOCK DOORS
(EXPANDABLE TO 10)

5

**DELIVERY DATE** 

Q4 2021

#### **STEVE STONE, SIOR**

Senior Director steve.stone@cushwake.com 847-720-1364

#### **ERIC FISCHER**

Managing Director eric.fischer@cushwake.com 847-720-1369

#### **DAVID FRIEDLAND**

Executive Director david.friedland@cushwake.com 847-720-1370



### SITE PLAN



**BUILDING 4** 

54,199 SF

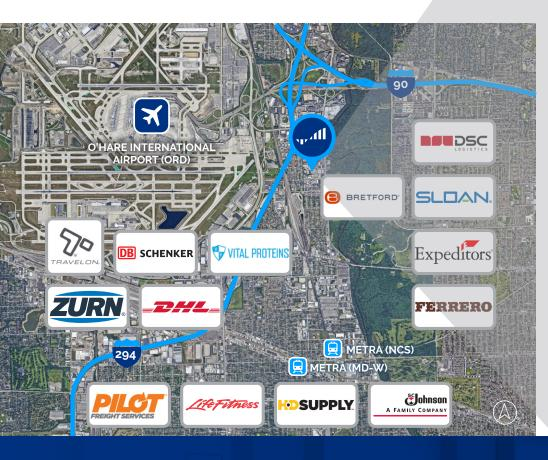
Clear Height: 32'

Exterior Docks: 5 (expandable to 10)

Drive-in Doors: 2

Car Parking: 48

Truck Court: 125'









#### **PROXIMITY MAP**



TO O'HARE AIRPORT

## 2.5 miles 7 minutes

**TO INTERSTATE 294** 

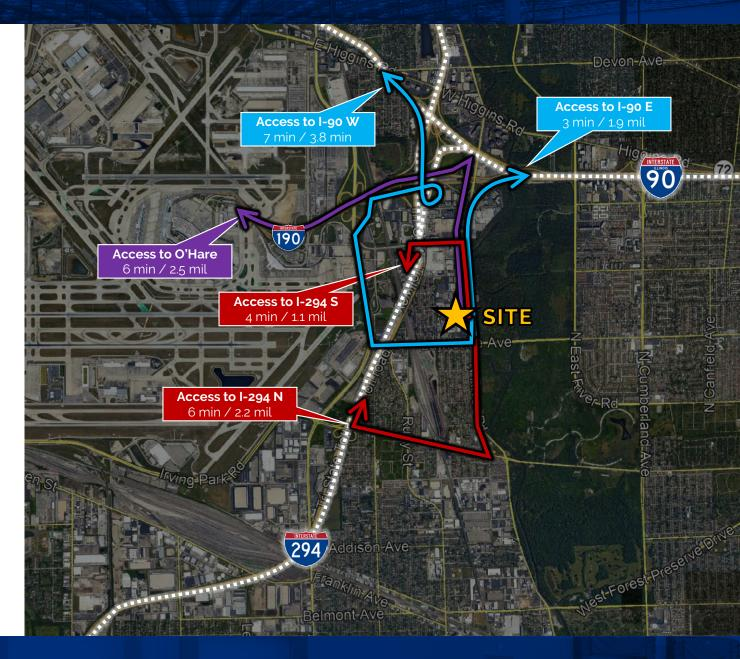
### 2 miles 6 minutes

**TO INTERSTATE 90** 

### 2 miles 4 minutes

#### **HIGHLIGHTS**

- Ideal location for light manufacturing, ecommerce, 3PL, food & beverage and service-related users
- Situated within prime O'Hare industrial submarket with immediate airport and interstate access
- Potential for Class 6B tax savings



River Street | Schiller Park, IL



### **60-MINUTE DRIVE MAP**



TO DOWNTOWN CHICAGO

### 16.9 miles 23 minutes

TO WISCONSIN-ILLINOIS BORDER

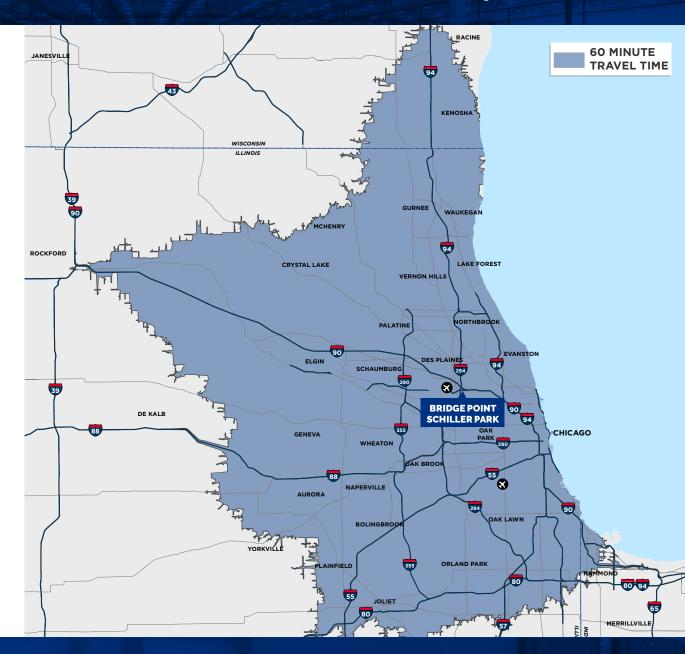
### 40.5 miles 38 minutes

TO INDIANA-ILLINOIS BORDER

### 44 miles 45 minutes

#### **HIGHLIGHTS**

- Central location offering 1-hour drive time access to the entire greater Chicagoland market and beyond
- Positioned at the crossroads of Illinois' interstate system with multidirectional interchanges within minutes









#### River Street | Schiller Park, IL







### 49 MILLION+ SF WORLDWIDE

BRIDGE is a privately-owned firm that focuses on the ACQUISITION and DEVELOPMENT of CLASS A INDUSTRIAL REAL ESTATE in the supply constrained CORE industrial markets of Chicago, Miami, New Jersey/New York, Los Angeles/San Francisco, Seattle and London.

Our people EMBRACE COMPLEXITY and execute with CREATIVITY AND CERTAINTY. The results of our expertise and efforts are exceptional investor returns on irreplaceable industrial assets.

