# **BRIDGE POINT SCHILLER PARK**

9513 River Street | Schiller Park, IL

**BUILDING** 4

## I BRIDGE



### **NEW INFILL DEVELOPMENT** IN PRIME O'HARE SUBMARKET

**HIGHLIGHTS** 

- State-of-the-art, Class A industrial design
- Professionally developed and managed facility
- Remarkable access to Chicagoland and beyond
- Minutes from O'Hare International Airport
- Well-established industrial setting
- · Large surrounding workforce offering skilled labor

AVAILABLE SPACE

CLEAR HEIGHT

32'

DOCK DOORS (EXPANDABLE TO 10)

5

DELIVERY DATE

Q4 2021

#### **STEVE STONE, SIOR**

Director steve.stone@cushwake.com 847-720-1364

#### **ERIC FISCHER**

Managing Director eric.fischer@cushwake.com 847-720-1369

#### DAVID FRIEDLAND

Executive Director david.friedland@cushwake.com 847-720-1370

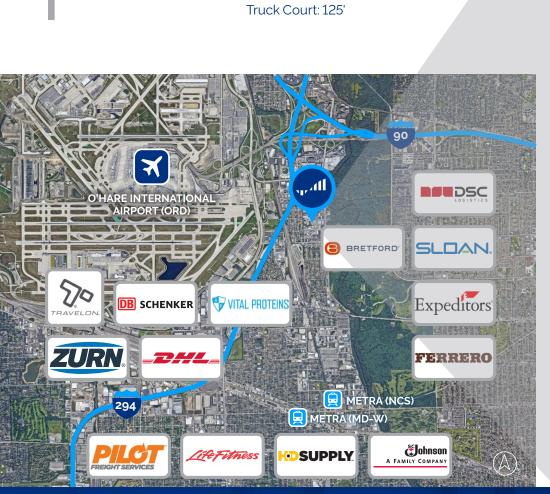


### SITE PLAN

**BUILDING 4** 

54,199 SF

### I BRIDGE



Clear Height: 32'

Drive-in Doors: 2

Car Parking: 48

Exterior Docks: 5 (expandable to 10)



#### 9513 River Street | Schiller Park, IL

This information has been obtained from sources believed to be reliable but has not been verified. NO WARRANTY OR REPRESENTATION, EXPRESS OR IMPLIED, IS MADE AS TO THE CONDITION OF THE PROPERTY (OR PROPERTIES) REFERENCED HEREIN OR AS TO THE ACCURACY OR COMPLETENESS OF THE INFORMATION CONTAINED HEREIN, AND SAME IS SUBMITTED SUBJECT TO ERRORS, OMISSIONS, CHANGE OF PRICE, RENTAL OR OTHER CONDITIONS, WITHDRAWAL WITHOUT NOTICE, AND TO ANY SPECIAL LISTING CONDITIONS IMPOSED BY THE PROPERTY OWNERIS). ANY PROJECTIONS, OPINIONS OR ESTIMATES ARE SUBJECT TO UNCERTAINTY AND DO NOT SIGNIFY CURRENT OR FUTURE PROPERTY PERFORMANCE.



### **PROXIMITY MAP**

### III BRIDGE

**TO O'HARE AIRPORT** 

### 2.5 miles 7 minutes

**TO INTERSTATE 294** 

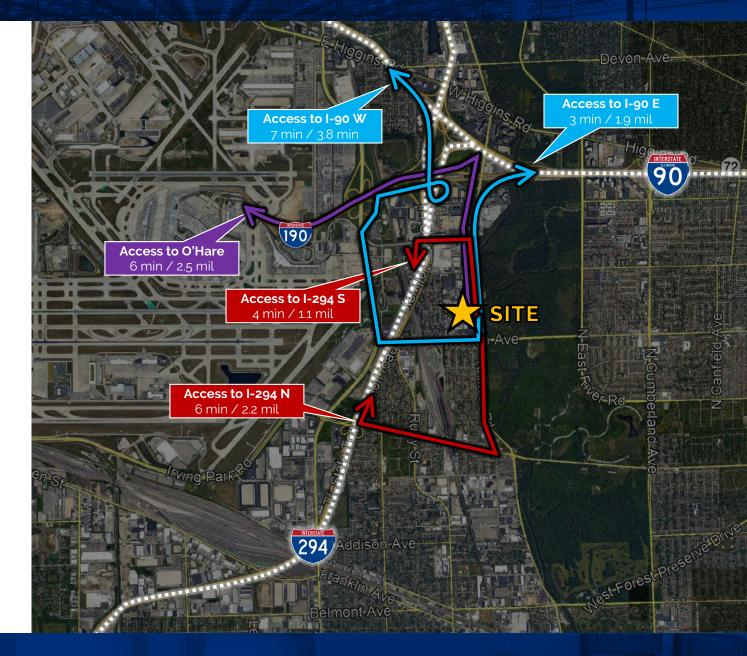
### 2 miles 6 minutes

**TO INTERSTATE 90** 

### 2 miles 4 minutes

HIGHLIGHTS

- Ideal location for light manufacturing, ecommerce, 3PL, food & beverage and service-related users
- Situated within prime O'Hare industrial submarket with immediate airport and interstate access
- Potential for Class 6B tax savings



#### 9513 River Street | Schiller Park, IL

This information has been obtained from sources believed to be reliable but has not been verified. NO WARRANTY OR REPRESENTATION, EXPRESS OR IMPLIED, IS MADE AS TO THE CONDITION OF THE PROPERTY (OR PROPERTIES) REFERENCED HEREIN OR AS TO THE ACCURACY OR COMPLETENESS OF THE INFORMATION CONTAINED HEREIN, AND SAME IS SUBMITTED SUBJECT TO ERRORS, OMISSIONS, CHANGE OF PRICE, RENTAL OR OTHER CONDITIONS, WITHDRAWAL WITHOUT NOTICE, AND TO ANY SPECIAL LISTING CONDITIONS IMPOSED BY THE PROPERTY OWNER(S). ANY PROJECTIONS, OPINIONS OR ESTIMATES ARE SUBJECT TO UNCERTAINTY AND DO NOT SIGNIFY CURRENT OR FUTURE PROPERTY PERFORMANCE



### **60-MINUTE DRIVE MAP**

### MAIL BRIDGE

#### TO DOWNTOWN CHICAGO

### 16.9 miles 23 minutes

TO WISCONSIN-ILLINOIS BORDER

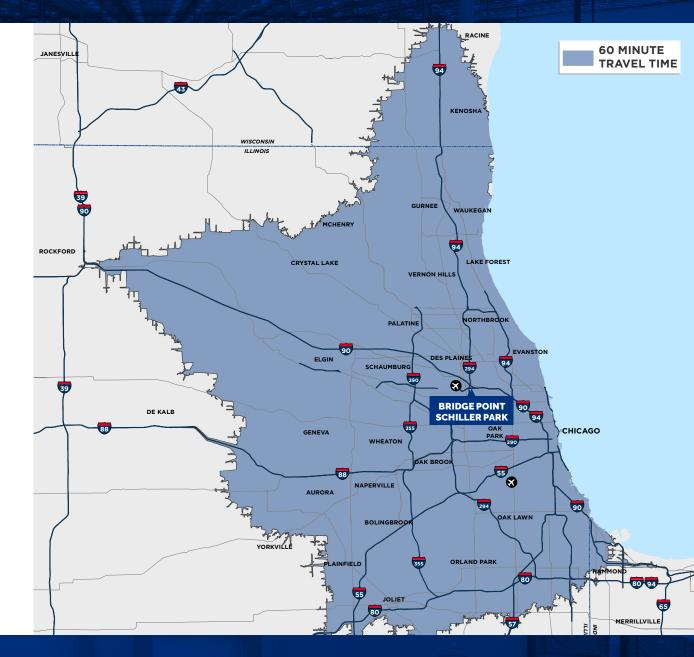
### 40.5 miles 38 minutes

TO INDIANA-ILLINOIS BORDER

### 44 miles 45 minutes

HIGHLIGHTS

- Central location offering 1-hour drive time access to the entire greater Chicagoland market and beyond
- Positioned at the crossroads of Illinois' interstate system with multidirectional interchanges within minutes



#### 9513 River Street | Schiller Park, IL

This information has been obtained from sources believed to be reliable but has not been verified. NO WARRANTY OR REPRESENTATION, EXPRESS OR IMPLIED, IS MADE AS TO THE CONDITION OF THE PROPERTY (OR PROPERTIES) REFERENCED HEREIN OR AS TO THE ACCURACY OR COMPLETENESS OF THE INFORMATION CONTAINED HEREIN, AND SAME IS SUBJECT TO ERRORS, OMISSIONS, CHANGE OF PRICE, RENTAL OR OTHER CONDITIONS, WITHDRAWAL WITHOUT NOTICE, AND TO ANY SPECIAL LISTING CONDITIONS IMPOSED BY THE PROPERTY OWNER(S). ANY PROJECTIONS, OPINIONS OR ESTIMATES ARE SUBJECT TO UNCERTAINTY AND DO NOT SIGNIFY CURRENT OR FUTURE PROPERTY PERFORMANCE.



### RENDERING

## 



#### 9513 River Street | Schiller Park, IL

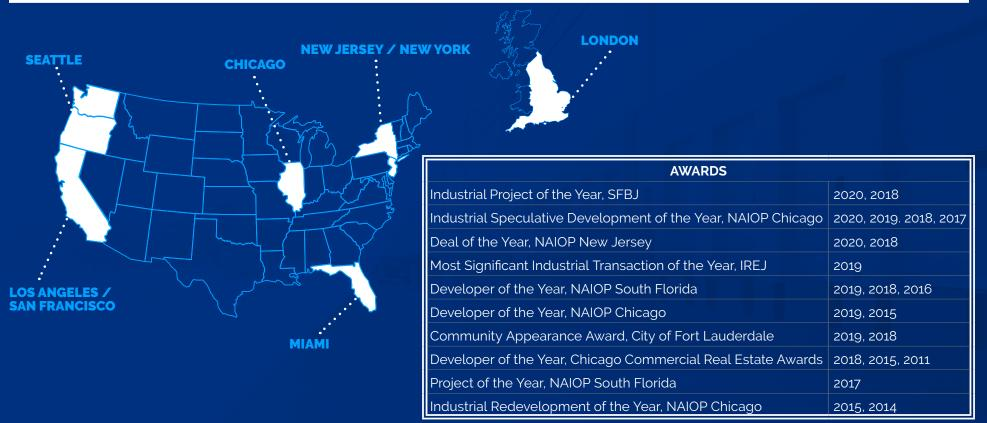
This information has been obtained from sources believed to be reliable but has not been verified. NO WARRANTY OR REPRESENTATION, EXPRESS OR IMPLIED, IS MADE AS TO THE CONDITION OF THE PROPERTY (OR PROPERTIES) REFERENCED HEREIN OR AS TO THE ACCURACY OR COMPLETENESS OF THE INFORMATION CONTAINED HEREIN, AND SAME IS SUBMITTED SUBJECT TO ERRORS, OMISSIONS, CHANGE OF PRICE, RENTAL OR OTHER CONDITIONS, WITHDRAWAL WITHOUT NOTICE, AND TO ANY SPECIAL LISTING CONDITIONS IMPOSED BY THE PROPERTY OWNER(S). ANY PROJECTIONS, OPINIONS OR ESTIMATES ARE SUBJECT TO UNCERTAINTY AND DO NOT SIGNIFY CURRENT OR FUTURE PROPERTY PERFORMANCE.



# **49 MILLION+ SF WORLDWIDE**

BRIDGE is a privately-owned firm that focuses on the ACQUISITION and DEVELOPMENT of CLASS A INDUSTRIAL REAL ESTATE in the supply constrained CORE industrial markets of Chicago, Miami, New Jersey/ New York, Los Angeles/San Francisco, Seattle and London.

Our people EMBRACE COMPLEXITY and execute with CREATIVITY AND CERTAINTY. The results of our expertise and efforts are exceptional investor returns on irreplaceable industrial assets.



#### www.bridgedev.com