BRIDGE POINT SCHILLER PARK BUILDING 3

Rose Street | Schiller Park, IL



NEW INFILL DEVELOPMENT IN PRIME O'HARE SUBMARKET

HIGHLIGHTS

- State-of-the-art, Class A industrial design
- Professionally developed and managed facility
- Remarkable access to Chicagoland and beyond
- Minutes from O'Hare International Airport
- Well-established industrial setting
- Large surrounding workforce offering skilled labor

AVAILABLE SPACE 62,174 SF

I BRIDGE

CLEAR HEIGHT 32'

CAR PARKING SPACES 74

DELIVERY DATE

Q2 2022

STEVE STONE, SIOR

Senior Director steve.stone@cushwake.com 847-720-1364

ERIC FISCHER

Managing Director eric.fischer@cushwake.com 847-720-1369

DAVID FRIEDLAND

Executive Director david.friedland@cushwake.com 847-720-1370



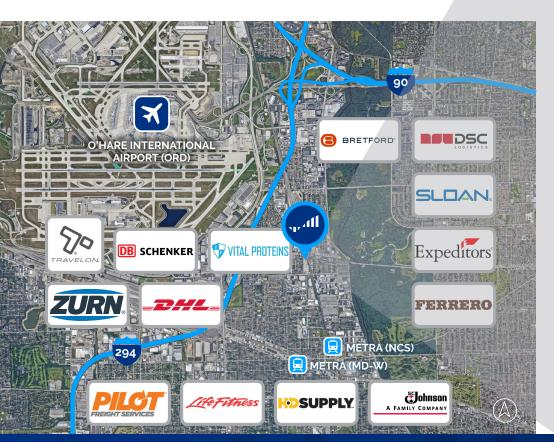
SITE PLAN

I BRIDGE

BUILDING 3

62,174 SF

Clear Height: 32' Exterior Docks: 5 (expandable to 10) Drive-in Doors: 1 Car Parking: 74 Truck Court: 125'





Rose Street | Schiller Park, IL



PROXIMITY MAP

I BRIDGE

TO O'HARE AIRPORT

3 miles 8 minutes

TO INTERSTATE 294

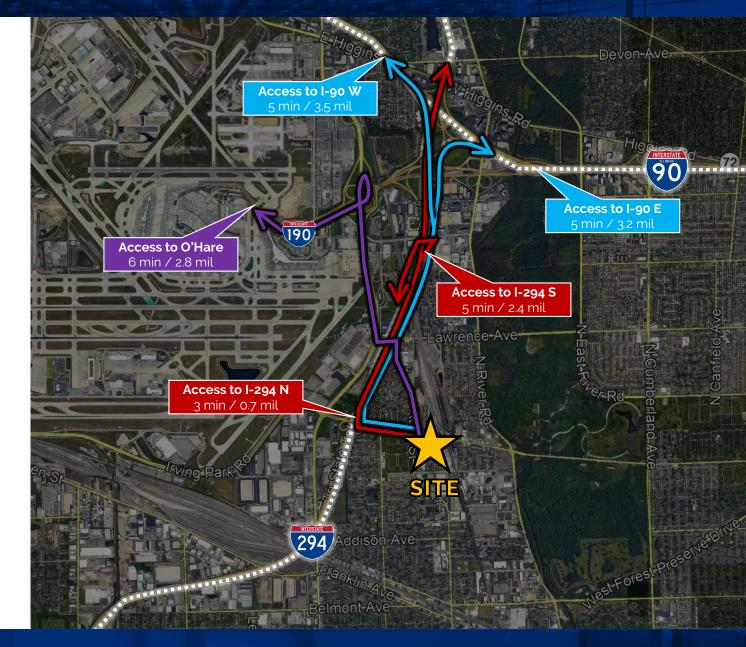
0.5 miles 2 minutes

TO INTERSTATE 90

3.5 miles 6 minutes

HIGHLIGHTS

- Ideal location for light manufacturing, ecommerce, 3PL, food & beverage and service-related users
- Situated within prime O'Hare industrial submarket with immediate airport and interstate access
- Potential for Class 6B tax savings



Rose Street | Schiller Park, IL



60-MINUTE DRIVE MAP

MAIL BRIDGE

17.5 miles

30 minutes

TO WISCONSIN-ILLINOIS BORDER

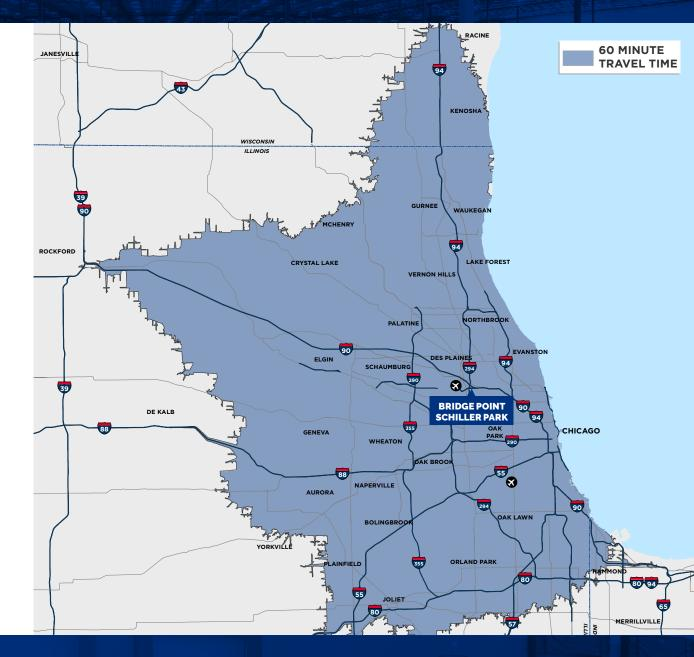
40 miles 35 minutes

TO INDIANA-ILLINOIS BORDER

45 miles 45 minutes

HIGHLIGHTS

- Central location offering 1-hour drive time access to the entire greater Chicagoland market and beyond
- Positioned at the crossroads of Illinois' interstate system with multidirectional interchanges within minutes



Rose Street | Schiller Park, IL



RENDERING



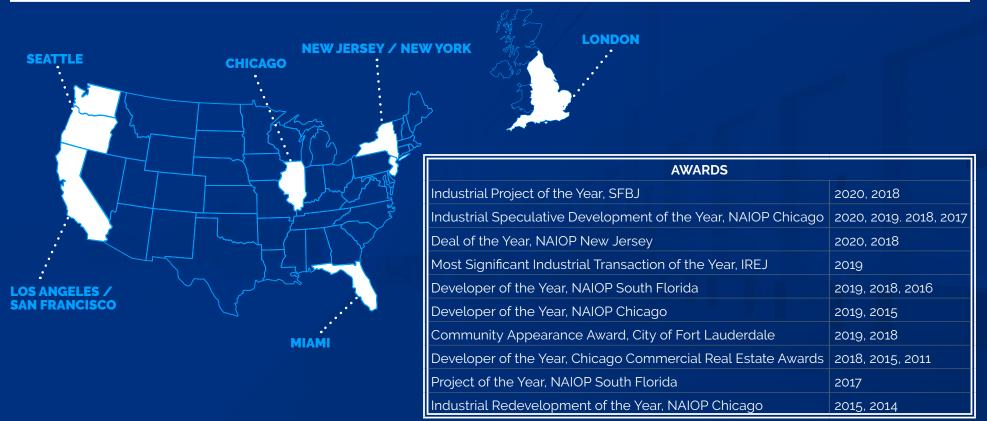
Rose Street | Schiller Park, IL



49 MILLION+ SF WORLDWIDE

BRIDGE is a privately-owned firm that focuses on the ACQUISITION and DEVELOPMENT of CLASS A INDUSTRIAL REAL ESTATE in the supply constrained CORE industrial markets of Chicago, Miami, New Jersey/ New York, Los Angeles/San Francisco, Seattle and London.

Our people EMBRACE COMPLEXITY and execute with CREATIVITY AND CERTAINTY. The results of our expertise and efforts are exceptional investor returns on irreplaceable industrial assets.



www.bridgedev.com