BRIDGE POINT SCHILLER PARK

,,, all BRIDGE

Rose Street | Schiller Park, IL

BUILDING 3



NEW INFILL DEVELOPMENTIN PRIME O'HARE SUBMARKET

HIGHLIGHTS

- · State-of-the-art, Class A industrial design
- · Professionally developed and managed facility
- Remarkable access to Chicagoland and beyond
- Minutes from O'Hare International Airport
- Well-established industrial setting
- · Large surrounding workforce offering skilled labor

AVAILABLE SPACE

62,174 SF

CLEAR HEIGHT

32'

CAR PARKING SPACES

74

DELIVERY DATE

Q4 2021

STEVE STONE, SIOR

Senior Director steve.stone@cushwake.com 847-720-1364

ERIC FISCHER

Managing Director eric.fischer@cushwake.com 847-720-1369

DAVID FRIEDLAND

Executive Director david.friedland@cushwake.com 847-720-1370



SITE PLAN



BUILDING 3

62,174 SF

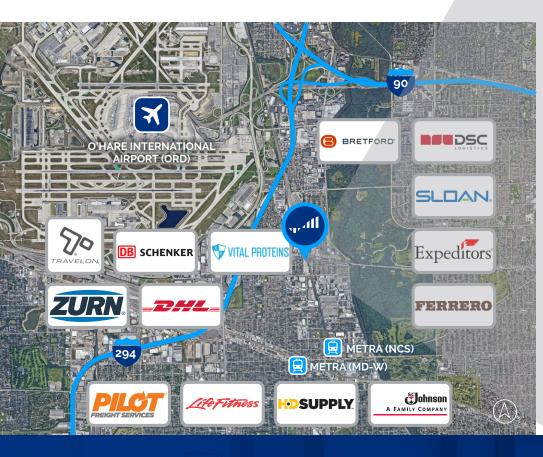
Clear Height: 32'

Exterior Docks: 5 (expandable to 10)

Drive-in Doors: 1

Car Parking: 74

Truck Court: 125'









PROXIMITY MAP



TO O'HARE AIRPORT

3 miles 8 minutes

TO INTERSTATE 294

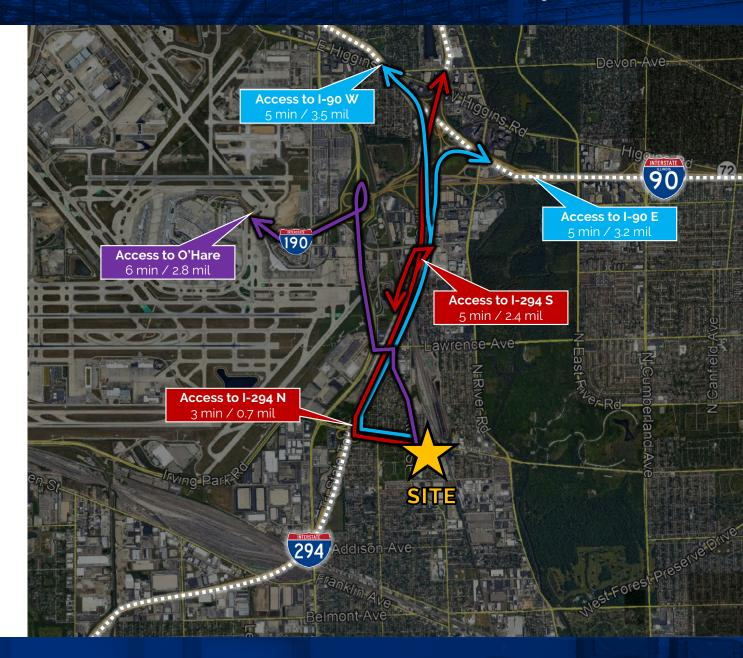
0.5 miles 2 minutes

TO INTERSTATE 90

3.5 miles 6 minutes

HIGHLIGHTS

- Ideal location for light manufacturing, ecommerce, 3PL, food & beverage and service-related users
- Situated within prime O'Hare industrial submarket with immediate airport and interstate access
- Potential for Class 6B tax savings







60-MINUTE DRIVE MAP



TO DOWNTOWN CHICAGO

17.5 miles 30 minutes

TO WISCONSIN-ILLINOIS BORDER

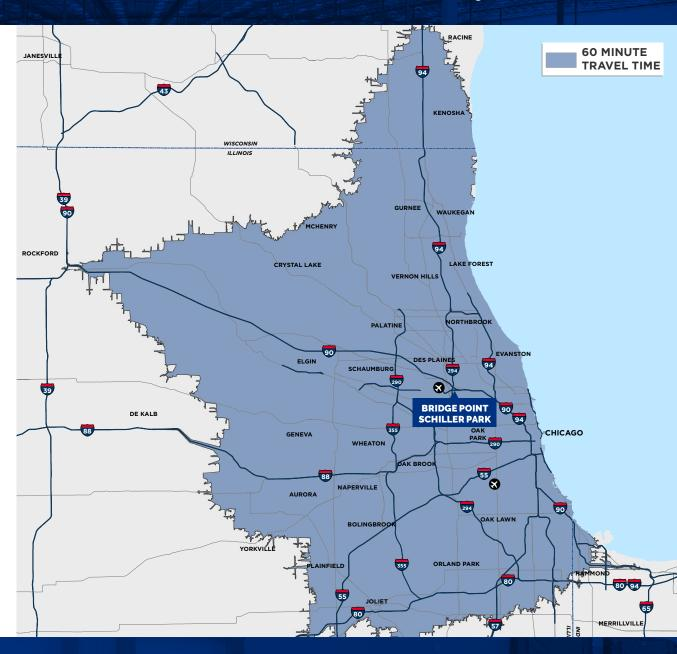
40 miles 35 minutes

TO INDIANA-ILLINOIS BORDER

45 miles 45 minutes

HIGHLIGHTS

- Central location offering 1-hour drive time access to the entire greater Chicagoland market and beyond
- Positioned at the crossroads of Illinois' interstate system with multidirectional interchanges within minutes









Rose Street | Schiller Park, IL







49 MILLION+ SF WORLDWIDE

BRIDGE is a privately-owned firm that focuses on the ACQUISITION and DEVELOPMENT of CLASS A INDUSTRIAL REAL ESTATE in the supply constrained CORE industrial markets of Chicago, Miami, New Jersey/New York, Los Angeles/San Francisco, Seattle and London.

Our people EMBRACE COMPLEXITY and execute with CREATIVITY AND CERTAINTY. The results of our expertise and efforts are exceptional investor returns on irreplaceable industrial assets.

